

Annual Report

Business Report 2014 for the Fiscal Year Ended March 31, 2015



Tokyo Financial Exchange Inc.



Contents

To Our Shareholders	1
TFX Businesses	3
Summary of Operating Results	4
Topics in Fiscal Year 2014	5
Framework Based on Economic. Financial and Regulatory Outloo	
Financial Statements (Summary) Market Data	and 14
Corporate Profile	Back cover

To Our Shareholders

First, we would like to express our sincere gratitude to our shareholders for your continued support of our operations and business.

In fiscal 2014, the operating environment for Tokyo Financial Exchange (TFX) was as follows:

- Short-term interest rates hovered at lower levels compared to the previous fiscal year due to the further expansion of Quantitative and Qualitative Monetary Easing with JGB yields turning negative.
 Trading volumes of Three-month Euroyen futures fell significantly to 2,394,000 lots, down 48.1% year-on-year.
- In the foreign exchange market, the yen depreciated significantly in the second half of the fiscal year driven by directional differences between Japanese and U.S. monetary policies, postponement of a consumption tax increase in Japan, and additional monetary easing by the Bank of Japan.

Trading volumes of Click 365, Exchange FX Margin contracts, showed increases in the second quarter onward due to a sharp depreciation of the yen after a very weak first quarter. For the full year, however, trading volumes of Click 365 declined to 34,015,000 lots, down 23.6% year-on-year.

 The stock market saw significant rises in stock prices on the back of, among other factors, the improved corporate earnings environment due to the cheaper yen, and declines in crude oil prices, coupled with buying by the BOJ and inflows from public pension funds.

Annual trading volumes of Click Kabu 365, Exchange Equity Index Margin contracts, rose to 6,324,000 lots, up 20.0% year-on-year.

As a result, the overall trading volume on TFX in fiscal year 2014 was 42,734,000 lots, down 21.5% year-on-year.

Operating revenues decreased 801 million yen, or 15.9%, year-on-year to 4,225 million yen.

Operating expenses fell 1,715 million yen, or 27.3%, year-on-year to 4,559 million yen. We achieved the significant expense reduction by cutting personnel expenses by 165 million yen compared to the previous fiscal year after reviewing our organizational structure to enhance operating efficiency. In addition, we achieved a year-on-year reduction of 1,572 million yen in facility-related expenses by upgrading systems.

Operating loss narrowed by 914 million yen year-on-year to 333 million yen, with Interest Rate Futures contracts and Margin contracts (Click 365 and Click Kabu 365) posting a loss of 1,323 million yen and a profit of 989 million yen, respectively.

Non-operating revenues, which were mostly generated from investments such as the gain on sales of investment securities and dividend income, were 644 million yen as fund investments were expanded in 2014. Non-operating expenses were 3 million yen.

Ordinary income was 308 million yen, up 1,422 million yen compared to the loss posted in the previous fiscal year.

As a result of the above, profit before income taxes was 308 million yen, and profit after income taxes was 469 million yen after deducting income taxes and adding income taxes-deferred of 180 million yen due to posting of deferred tax assets.

In fiscal year 2015,

Interest Rate Futures Contracts Business will focus on creating trades by overseas investors given very limited trades by Japanese financial institutions.

In addition, in light of the enhanced OTC derivatives regulations, we will pursue new business opportunities such as margin management service for OTC derivatives.

In Margin Contracts Business, market share performance of "Click 365" in Japan remains weak due to competition for narrower spreads with OTC retail FX brokers. TFX will appeal the advantages of trading on an exchange and meet trading needs of overseas investors and large accounts (corporate). Specifically, we plan to list the Click 365 Large with trading units 10 times larger than the existing Click 365. We will also consider creating a currency futures market.

For Click Kabu 365, we will work on integrated management of margin accounts for Click Kabu 365 and Click 365.

We sincerely ask our shareholders for your ongoing support and cooperation.

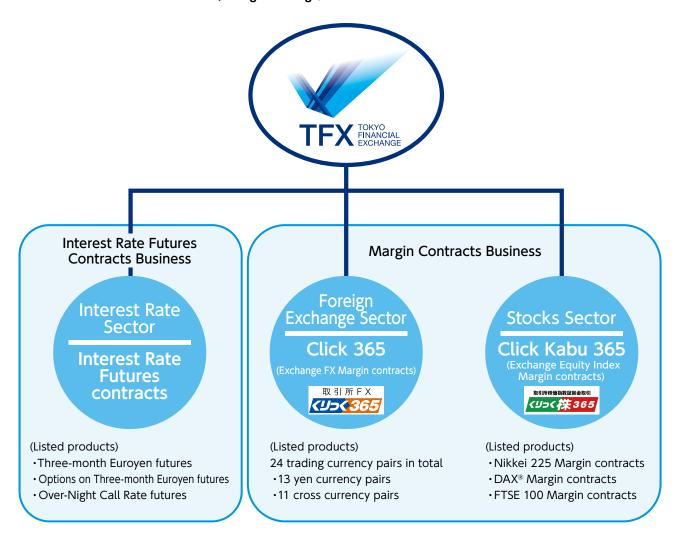
June 2015

President and CEO Shozo Ohta

TFX Business

Tokyo Financial Exchange (TFX) contributes to the sound development of the financial markets and the economy of Japan by developing financial instruments markets as public infrastructure related to financial instruments transactions that provide a superior degree of fairness, reliability, and convenience in accordance with the Financial Instruments and Exchange Act.

TFX, as a **comprehensive exchange for financial derivatives**, has now listed products that cover all three major sectors for financial derivatives: **interest rates, foreign exchange**, and **stocks** as listed below.



Summary of Operating Results

Financial Accounts - Highlights

	FY 2010	FY 2011	FY 2012	FY 2013	FY 2014	Change from FY 2013
Operating Revenues (million yen)	10,966	9,238	5,456	6,602 (5,027)	7,627 (4,225)	15.5% (▲15.9%)
Operating Profit or Loss (📤) (million yen)	3,927	1,761	▲ 581	▲ 1,247	▲333	_
Ordinary Profit or Loss (📤) (million yen)	4,232	2,086	▲378	▲ 1,114	308	_
Net Income or Loss (▲) (million yen)	2,242	807	55	▲1,855	469	_
Net Income or Loss (▲) per Share (yen)	2,599.02	935.52	63.98	▲2,150.61	543.95	_
Total Assets (million yen)	238,807	240,840	249,650	284,647	395,379	38.9%
Net Assets (million yen)	23,244	23,447	23,071	20,958	21,340	1.8%
Net Assets per Share (yen)	26,942.55	27,178.08	26,742.06	24,292.09	24,735.03	1.8%

[•] The values in parentheses under operating revenues are effective operating revenues after subtracting cost for incentive programs to make investor's charge for Click 365 free.

Market Highlights

Annual Trading Volume (Change from previous fiscal years)

■ Three-n	thousands)			
FY 2010	FY 2011	FY 2012	FY 2013	FY 2014
11,466 (▲ 5.7%)	5,816 (▲ 49.2%)	4,989 (▲ 14.2%)	4,620 (▲ 7.4%)	2,394 (4 8.1%)

■ Click 365 (in thousands)				
FY 2010	FY 2011	FY 2012	FY 2013	FY 2014
			44,556 (^ 23.4%)	

Click Kabu 365			(in	thousands)
FY 2010	FY 2011	FY 2012	FY 2013	FY 2014
447 (—%)	1,042 (+132.8%)		5,268 (+108.6%)	

■ Total Trading Volume of Listed Products (in thousands)					
FY 2010	FY 2011	FY 2012	FY 2013	FY 2014	
	128,019 (▲ 5.4%)	65,718 (4 8.6%)	54,445 (▲ 17.1%)		

[•] The rate of change year-on-yen shown is rounded down to the first decimal place.

[•] Net income per share was 543.95 yen, and net assets per share were 24,735.03 yen, up 1.8% year-in-year.

[•] Dividend per share increased 50 yen year-on-year to 200 yen as TFX returned to profitability for the current term.

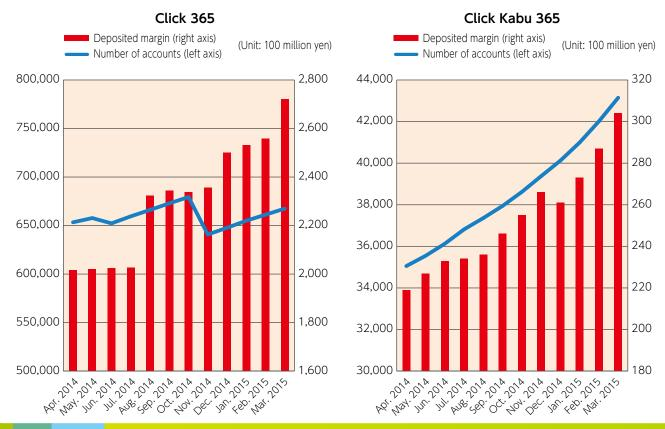
TOPICS in Fiscal Year 2014

Expansion of Margin Contracts Market

1 Record highs for deposited margin

The deposited margin of Click 365 reached a record high as of the end of March 2015 with the increased number of accounts.

Click Kabu 365 posted record highs in both deposited margin and the number of accounts as of the end of March 2015.



2 Expansion of trading channels with new entry by intermediate brokers and agents

Trading channels expanded as three intermediate brokers and one intermediate agent newly entered the market.

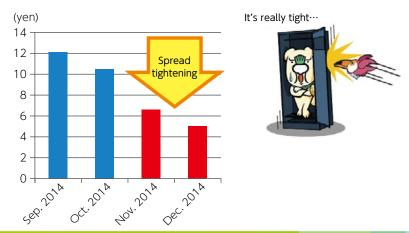
(As of the end of March 2015, TFX has five intermediate brokers and three intermediate agents)

Click 365 trading through intermediate brokers



3 Spread Tightening for Nikkei 225 Margin contracts

Spread for Nikkei 225 Margin contracts tightened significantly after designation of Nissan Century Securities as market maker (MM) in November.



2 Enhanced Promotion Activity

$oxed{1}$ Enhanced Promotion Targeting Domestic Investors -

TFX strengthened its efforts to promote the Margin contracts market. TFX held the Click Festival 2014 in November in collaboration with media organizations and seminars for beginners at TFX Plaza (three times a month) and then participated in many seminars hosted by Trading Members.



2 Expansion of Promotion Targeting Overseas Investors

In order to expand trades in the Interest Rate Futures contracts market and the Margin contracts market, TFX visited investors in, among other places, London, Chicago, and Singapore, enhancing sales to win trading flows.

3 Establishment of Committee for Creation of Currency Futures Market —

In light of tighter regulations on OTC derivatives trades, TFX sets up the Committee for Creation of Currency Futures Market to exchange opinions on creation of a currency futures market similar to the Chicago Mercantile Exchange (CME).

Improving Operational Efficiency, Cutting Expenses

1 Improved Efficiency in the Market Monitoring System —

In July 2014, TFX established a more efficient monitoring system with the limited number of personnel by consolidating the market monitoring functions of the Interest Rate Futures Contracts Business and the Margin Contracts Business.



$oxed{2}$ Expense Reduction Initiatives -

TFX achieved a significant reduction of approximately 1.7 billion yen year-on-year in operating expenses. This reduction was achieved by, among other measures, reviewing its organizational structure as described in 1 above, and upgrading systems.

4 Enhanced Risk Management System

1 Enhanced Risk Management System

TFX took appropriate measures to meet the requirements of "Comprehensive Guidelines for Supervision of Financial Market Infrastructures - Clearing Organizations, Fund Clearing Organizations, Book-entry Transfer Institutions, and Trade Repositories" (2013) by establishing the Chief Risk Officer (CRO) and the Risk Management Office (Compliance and Risk Management Office).



Won a Lawsuit concerning Click 365 South Africa Rand/Japanese Yen contracts —

TFX won a lawsuit initiated in 2010 in which the plaintiff claimed damages against the Company relating to the South Africa rand/Japanese yen contracts with the Tokyo District Court dismissing the case in March 2015. The case is now being adjudicated by the Tokyo High Court because the plaintiff appealed.

Others

1 Developing and Enhancing Talent

TFX strived to develop and enhance talent (by enhancing, for example, secondment to domestic financial institutions and government agencies, trainees overseas, overseas English study, and training by job rank) to be a trustworthy organization .



TFX actively invested its own funds while paying attention to safety by establishing an investment committee.





Framework Based on Economic/ Financial and Regulatory Outlook

- I. The Japanese economy is currently expected to show a modest recovery and defeat deflation underpinned by, among other factors, the yen's depreciation, cheaper oil prices, improved corporate earnings, and increased consumer spending on the back of employment and wage growth. Going forward, sudden changes in interest rates and foreign exchange rates are envisaged in association with the end of Quantitative and Qualitative Monetary Easing (QQE) by the Bank of Japan.
- II. After the collapse of Lehman Brothers, the global trend is for tighter financial regulations to prevent systemic risk.
- II. Amid intensifying competition among Asian markets, the Japanese government articulates establishment of Japan financial market as an international financial center in its Japan Revitalization Strategy of the Japanese government that has a view of 2020.

Based on these visions, TFX, as a comprehensive exchange for financial derivatives, is expected to contribute to the development and revitalization of Japan's financial derivatives market by offering attractive and reliable products.

I . BOJ's QQE (Abenomics' "first arrow")

Develop hedging and trading tools under the ultra-low interest rate environment, envisaging a rise in interest rates and sudden changes in exchange rates.

II. Globally tightened regulations after the collapse of Lehman Brothers (Division of role sharing and regulatory balance between exchange markets and OTC markets)

Enhance the financial position further as a clearing house (Need to prevent systemic risk of OTC markets and protect investors)



Revitalize the derivatives market by developing and offering investment products that are attractive to domestic and foreign money (including 1,700 trillion yen financial assets held by individuals in Japan)

II. Vision of Tokyo as international financial center in the intensifying competition among Asian markets

I. BOJ's Quantitative and Qualitative Monetary Easing (Abenomics' "First Arrow")



While trading volumes of Interest Rate Futures contracts significantly decreased due to the continuation of QQE by the BOJ. TFX needs to be prepared for the revival and development of the short-term interest futures market, which is indispensable function in the financial market, with the prospect of rising short-term interest rates upon ending of the monetary easing.

In addition, developing a sound FX derivatives market that will withstand sudden changes in exchange rates in the future is an urgent task.



Develop hedging and trading tools that envisage rising interest rates and sudden changes in exchange rates

Developing mid-curve options

In prospect of rising interest rates in the future, TFX will develop mid-curve options, which are mainstream products in overseas exchanges, as hedging and trading tools on the mid-range of the yield curve.



Creation of a currency futures market

By having in-depth discussions at the Committee for Creation of Currency Futures Market, TFX will consider the frameworks that focus on use by institutional investors (e.g. auctions).





Financial regulations have been tightened on global basis since the collapse of Lehman Brothers.

Especially, exchanges who have their own clearing houses ("clearing house(s)") are required to meet various regulations including enhancement of financial resources and introduction of higher risk management. As a result, while heavy burden is placed on clearing houses, OTC markets are not subject to the same level of strict regulations.

On the other hand, for FX trades, which have become popular among individual investors in recent years, overseas countries (e.g. U.S. and Asian countries) treat exchange-traded FX trading differently from OTC-traded FX.

Globally consistent standards should be established in Japanese regulations from the perspective of investor protection, based on the respective characteristics of exchanges and OTC markets.





Further enhancement of financial position as a clearing house Prevention of systemic risk in the Japanese FX market and enhanced investor protection

♦ Observing financial regulations

The Principles for Financial Market Infrastructures (PFMI), international standards released in 2012 in response to the financial crisis triggered by the collapse of Lehman Brothers, require clearing houses to put aside more financial resources to fund loss compensation in the event of default by a clearing participant. In order to meet these requirements, TFX has taken measures such as increasing clearing deposits and default compensation reserves.

In addition, in April 2015, TFX was recognized as a Third-Country CCP under European Market Infrastructure Regulation (EMIR), which regulates clearing houses in Europe with the aim of reducing systemic risk.



OTC markets do not have a safety net such as clearing deposits and default compensation reserves, nor are subject to PFMI.

Necessary regulations are required on OTC markets for sound development of the FX market and investor protection.







II. Vision of Tokyo as international financial center in the intensifying competition among Asian markets



With the rise of Asia in the global economy, Singapore, Hong Kong, Shanghai, and other Asian financial markets now show a significant presence, attracting investors across the world.

In order to attract domestic and foreign money (including 1,700 trillion yen financial assets held by individuals in Japan), TFX is expected to contribute to the realization of the Tokyo international financial center by developing attractive financial products.









Revitalization of the financial derivatives market

◆ Listing of Click 365 Large

TFX will list the Click 365 Large whose trading unit is 10 times larger than the existing Click 365 with tighter spreads (reintroducing transaction fee collection) in order to meet the transaction needs of large volume investors (corporate) at home and abroad.



TFX will enhance the appeal of Click Kabu 365, very popular retail equity indexed CFD products with user-friendly specs, and attract Asian investors by increasing varieties of indexes and taking other measures.



Financial Statements (Summary) and Market Data

■ Balance Sheet (Summary)

(million ven)

Account Titles	FY 2013 As of March 31, 2014	FY 2014 As of March 31, 2015
(Assets)		
Current Assets	15,944	14,774
Cash and bank deposits	13,526	7,518
Securities	1,764	5,440
Accounts receivable - trade	548	686
Accounts receivable - other	17	921
Income taxes receivable	12	7
Prepaid expenses	74	78
Deferred tax assets	_	116
Others	0	4
Non-current Assets	268,703	380,604
Tangible Fixed Assets	1,684	1,421
Buildings	419	399
Furniture and equipment	1,264	1,022
Intangible Fixed Assets	3,663	2,910
Software	3,648	2,897
Others	14	13
Investment and Other Assets	642	4,024
Assets Held for Guarantee from Members	262,712	372,247
Total Assets	284,647	395,379

		(million yen
Account Titles	FY 2013 As of March 31, 2014	FY 2014 As of March 31, 2015
(Liabilities)	,	
Current Liabilities	438	1,191
Accounts payable - trade	418	553
Accounts payable - other	2	513
Consumption taxes receivable	_	46
Others	17	78
Non-current Liabilities	263,251	372,847
Deposits received from members	262,712	372,247
Others	539	599
Total Liabilities	263,689	374,039
(Net Assets)		
Shareholders' Equity	20,957	21,297
Common stock	5,844	5,844
Capital surplus	6,045	6,045
Retained earnings	9,066	9,406
Default compensation Reserve	3,594	3,594
Retained earnings brought forward	5,472	5,812
Valuation and Translation Adjustments	0	42
Total Net Assets	20,958	21,340
Total Liabilities and Net Assets	284,647	395,379

■ Profit and Loss Statement (Summary) (million ven)

Statement	(Summar)	(million yen)
Account Titles	FY 2013 From April 1, 2013 to March 31, 2014	FY 2014 From April 1, 2014 to March 31, 2015
Operating Revenues	6,602	7,627
Fixed amount exchange fees	144	142
Per-contract exchange fees	5,872	6,700
Income related to system equipment	258	208
Other exchange fees	47	35
Member registration fees, etc.	17	7
Income from information services	262	262
Income from asset management/investment	_	271
Operating Expenses	7,850	7,960
Personnel expenses	1,336	1,222
Marketing expenses	1,781	3,553
Facility-related expenses	4,537	2,965
Administrative expenses	193	219
Operating Loss (▲)	▲ 1,247	▲333
Non-operating Revenues	133	644
Non-operating Expenses	0	3
Ordinary income or loss (A)	▲ 1,114	308
Extraordinary Income	_	-
Extraordinary Losses	▲ 543	-
Income or Loss (▲) Before Income Taxes	▲ 1,658	308
Income taxes-current	3	19
Income taxes-deferred	193	▲180
Net Income or Loss (▲)	▲ 1,855	469

■ Market Data

(In lots; upper row: annual trading volume; lower row: average daily trading volume)

Products	FY 2010	FY 2011	FY 2012	FY 2013	FY 2014
Three-month Euroyen futures	11,466,264	5,816,233	4,989,726	4,620,441	2,394,821
	(46,801)	(23,643)	(20,366)	(18,859)	(9,735)
Options on There-month	0	35,547	1,500	0	100
Euroyen futures	(0)	(145)	(6)	(0)	(0)
Click 365	123,432,149	121,116,072	58,200,747	44,556,077	34,015,116
	(472,920)	(466,391)	(224,754)	(171,731)	(130,828)
Click Kabu 365	447,814	1,042,524	2,524,870	5,268,870	6,324,175
	(5,128)	(4,088)	(9,762)	(20,285)	(24,380)
All Listed Products	135,346,227	128,019,351	65,718,851	54,445,388	42,734,212
	(524,849)	(494,471)	(254,896)	(210,875)	(164,943)

Corporate Profile

Company Name Tokyo Financial Exchange Inc.

Founded April 1989 (in April 2004, TFX changed from

a membership organization to a stock company)

Address Marunouchi Park Building 15th Floor,

2-6-1 Marunouchi, Chiyoda-ku,

Tokyo, 100-6915, Japan

Capital 5,844,650,000 yen

No. of Employees 95 (as of March 31, 2015)

Fiscal term March 31

Management

President & CEO Shozo Ohta Managing Director Wataru Ito Managing Director Takuo Hirota Member of the Board Takashi Imai

Member of the Board Masahiro Okuno-Fujiwara Member of the Board Junko Hirakawa

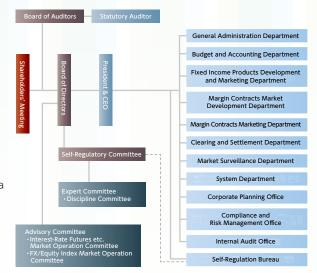
Member of the Board
Member of the Board
Standing Statutory Auditor

No. of TFX Members

(ii) FX Margin Trading Members
(FX Margin Clearing Members) 21
(including 6 FX Market Makers)

* Information without a specific date is as of June 19, 2015.

Organizational Chart



Share Information (as of March 31, 2015)

URL http://www.tfx.co.jp

The Nikkei Stock Average is a copyrighted index calculated by a method independently developed by Nikkei Inc. Nikkei Inc holds the copyright, the intellectual property rights, and all other rights associated with the Nikkei Stock Average itself and the method of calculating Nikkei Stock Average. Business of Equity Index Margin contracts, the underlying assets of which are the Nikkei Stock Average ("Nikkei 225 Margin contracts"), and the enforcement of trading regulations for such contracts shall be managed under the responsibilities of Tokyo Financial Exchange Inc. ("TEX") and its Trading Members, and Nikkei Inc Shall not assume any obligations or responsibilities thereof. In operating Nikkei 225 Margin contracts, TEX is responsible for calculating and publishing the ex-dividend prices of stocks used in the Nikkei Stock Average, which are required for Nikkei 125 Margin contracts. Nikkei Inc. Shall not be change component stocks in the Nikkei Stock Average, the method of calculation, and other details of the Nikkei Stock Average, which are required for Nikkei Stock Average. Nikkei Inc. Shall not be obligated to continuously publish the Nikkei Stock Average, and shall not be liable for any errors, delay or discontinuation of publication.

DAX* is a registered trademark of Deutsche Börse AG. This financial instrument is neither sponsored nor promoted, distributed or in any other manner supported by Deutsche Börse AG (the 'Licensor'). The Licensor does not give any explicit or implicit warranty or representation, neither regarding the results deriving from the use of the Index and/or the Index Trademark nor regarding the Index value at a certain point in time or on a certain date nor in any other respect. The Index is calculated and published by the Licensor, Nevertheless, as far as admissible under statutory law the Licensor will not be lable vis-a-vis third parties for errors in the Index. Moreover, there is no obligation for the Licensor vis-a-vis third parties, including investors, to point out potential in the Index Neither the publication of the Index by the Licensor nor the granting of a license regarding the Index as well as the Index Trademark for the utilization in connection with the financial instrument or other securities or financial products, which derived from the Index, represents a recommendation by the Licensor or a capital investment in this product. In its capacity as sole owner of all rights to the Index and the Index Trademark has solely licensed to the Issuer of the financial instrument the utilization of the Index and the Index Trademark as well as any reference to the Index and the Index Trademark in connection with the financial instrument.

The FTSE100 Margin contract is not in any way sponsored, endorsed, sold or promoted by FTSE International Limited ("FTSE") or the London Stock Exchange Group companies ("LSEG") (together the "Licensor Parties") and none of the LiCensor Parties make any claim, prediction, warranty or representation whatsoever, expressly or impliedly, either as to (i) the results to be obtained from the use of the FTSE100 (the "Index") (upon which the FTSE100 Margin contract is based), (ii) the lique at which the Index is said to stand at any particular time on any particular day or otherwise, or (iii) the suitability of the Index to the Which it is being put in connection with the FTSE100 Margin contract. None of the Licensor Parties have provided or will provide any financial or investment advice or recommendation in relation to the Index to Tokyo Financial Exchange Inc. or to its clients. The Index is calculated by FTSE or its agent. None of the Licensor Parties shall be (a) liable (whether in negligence or otherwise) to any person for any error in the Index or (b) under any obligation to advise any person of any error therein.

All rights in the Index vest in FTSE. "TSE" is a trade mark of LSEG and is used by FTSE under licence.

Tokyo Financial Exchange Inc.

Marunouchi Park Building 15th Floor, 2-6-1 Marunouchi, Chiyoda-ku, Tokyo, 100-6915 TEL +81 3 4578 2400 FAX +81 3 3212 5780 http://www.tfx.co.jp/en/



Universal design fonts that are easy to understand and easy to read are used.

